

PART NO.

MCSD75-330KU

7 ±0.3 mm

7.8 ±0.3 mm

5 ±0.5 mm

3 mm

8 ±0.5 mm

(Reference)

Α

В

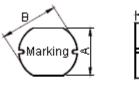
С

D

Ε

		REVISIONS						
ECN #	CN # REV DESCRIPTION		DRAWN	DATE	CHECKD	DATE	APPRVD	DATE
-	Α	RELEASED	Arun	10/2/11	Jagan	10/2/11	Farnell	24/2/11

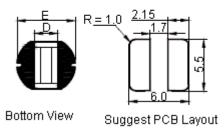
Configurations and Dimensions



Top View



Side View



Marking: 330

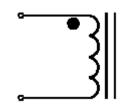
Electrical Characteristics (at 25°C)

Dimensions: Millimetres

Test Condition		
100KHz 0.25V	L	33μH ±10%
at 25°C	DCR	130mΩ (Maximum)
100KHz 0.25V I _{rms} = 1.20A	ΔΤ	Temperature Rise 40°C (Maximum)

Operating temperature : -55°C to +130°C

Schematic Diagram





Note:

- (1) Wire Ø0.35mm x 1P 2UEWF 155°C
- (2) 30.5TS (Reference)

Test Data for Mechanical

Test Item	A mm	B mm	C mm	D mm	E mm	
Specification	7 ±0.3	7.8 ±0.3	5 ±0.5	3 (Reference)	8 ±0.5	
1	7.05	7.82	4.99	2.26	7.79	
2	7.06	7.02	5.05	2.25	7.75	
3	7.08	7.84	5.06	2.28	7.81	
4	7.04	7.81	5.01	2.23	7.79	
5	7.09	7.85	5.07	2.27	1.19	
Average	7.06	7.83	5.04	2.26	7.79	

This data sheet and its contents (the "Information") belong to the Premier Farnell Group
(the "Group") or are licensed to it. No licence is granted for the use of it other than for
information purposes in connection with the products to which it relates. No licence
of any intellectual property rights is granted. The Information is subject to change with-
out notice and replaces all data sheets previously supplied. The Information supplied is
believed to be accurate but the Group assumes no responsibility for its accuracy or
completeness, any error in or omission from it or for any use made of it. Users of this
data sheet should check for themselves the Information and the suitability of the prod-
ucts for their purpose and not make any assumptions based on information included or
omitted. Liability for loss or damage resulting from any reliance on the Information or
use of it (including liability resulting from negligence or where the Group was aware of
the possibility of such loss or damage arising) is excluded. This will not operate to limit
or restrict the Group's liability for death or personal injury resulting from its negligence.
SPC MULTICOMP is the registered trademark of the Group. © Premier Farnell plc 2011.

	TOLERANCES:	DRAWN BY:
	UNLESS OTHERWISE SPECIFIED, DIMENSIONS ARE FOR REFERENCE PURPOSES ONLY.	Arun
		CHECKED BY:
ı		Jagan
ı		APPROVED BY:
		Farnell

DRAWN BY:	DATE:	DRAW	WING TITLE:								
Arun	10/02/11	Inductor									
CHECKED BY:	DATE:	SIZE DWG NO. ELECTRONIC				TRONIC FILE	Т	REV			
Jagan	10/02/11	Δ		M10003025		M10003025 SD75-330KU			D75-330KU		Α
APPROVED BY:	DATE:							_	-		
Farnell	24/02/11	SCALE: NTS U.O.M.: mm		U.O.M.: mm		SHEET: 1	OF	3			



PART NO.

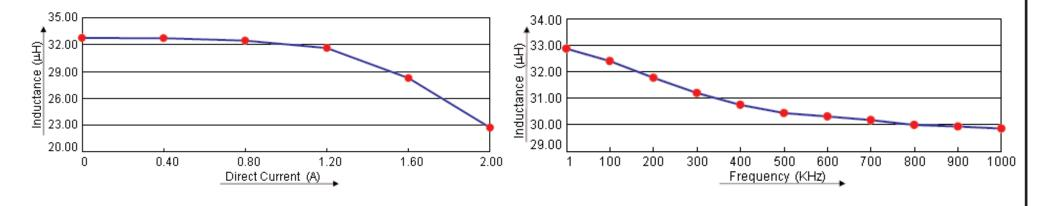
MCSD75-330KU

	REVISIONS							
ECN #	ECN # REV DESCRIPTION		DRAWN	DATE	CHECKD	DATE	APPRVD	DATE
-	Α	A RELEASED		10/2/11	Jagan	10/2/11	Farnell	24/2/11

Test Data for Electrical

Test Item	L μH	DCR mΩ	ΔΤ
Condition	100KHz 0.25V	at 25°C	100KHz 0.25V I _{rms} = 1.20A
Specification	33 ±10%	130 (Maximum)	Temperature Rise 40°C (Maximum)
1	32.13	89.5	OK
2	31.93	88.6	OK
3	31.95	91.8	OK
4	31.82	87.2	OK
5	5 31.78		OK
Average	31.92	88.82	ОК

Electric Characteristics



This data sheet and its contents (the "Information") belong to the Premier Farnell Group (the "Group") or are licensed to it. No licence is granted for the use of it other than for information purposes in connection with the products to which it relates. No licence of any intellectual property rights is granted. The Information is subject to change without notice and replaces all data sheets previously supplied. The Information supplied is believed to be accurate but the Group assumes no responsibility for its accuracy or completeness, any error in or ornission from it or for any use made of it. Users of this data sheet should check for themselves the Information and the suitability of the products for their purpose and not make any assumptions based on information included or omitted. Liability for loss or damage resulting from any reliance on the Information or use of it (including liability resulting from medical responsability) of such loss or damage arising) is excluded. This will not operate to limit or restrict the Group's liability for death or personal injuny resulting from its negligence. SPC MULTICOMP is the registered trademark of the Group, © Premier Farnell plc 2011.

UNLESS OTHERWISE SPECIFIED, DIMENSIONS ARE FOR REFERENCE PURPOSES ONLY.

TOLERANCES:

DRAWN BY:	DATE:
Arun	10/02/11
CHECKED BY:	DATE:
Jagan	10/02/11
APPROVED BY:	DATE:
Farnell	24/02/11

DRAWING TITLE:									
Inductor									
	SIZE A	DWG NO.	M10003025		TRONIC FII			REV A	
SCALE: NTS		E: NTS	U.O.M.: mm		SHEET:	2	OF	3	